

Property Summary







OFFERING SUMMARY

Available SF: 6,428 +/- SF

Lease Rate: \$13.00 SF/yr (MG)

PIN: 242818201000017091

Year Built: 1925

Renovated: 2014

Building Size: 11,328 +/- SF

Zoning: C-7

Submarket: Downtown Lakeland

PROPERTY OVERVIEW

This is an office space for lease of approximately 6,428 SF located at the heart of Downtown Lakeland. The property is surrounded by a variety of retail and commercial users. The leasable space features elevator access, multiple office and cubicle spaces, a conference room with a view looking towards downtown, and more.

LOCATION OVERVIEW

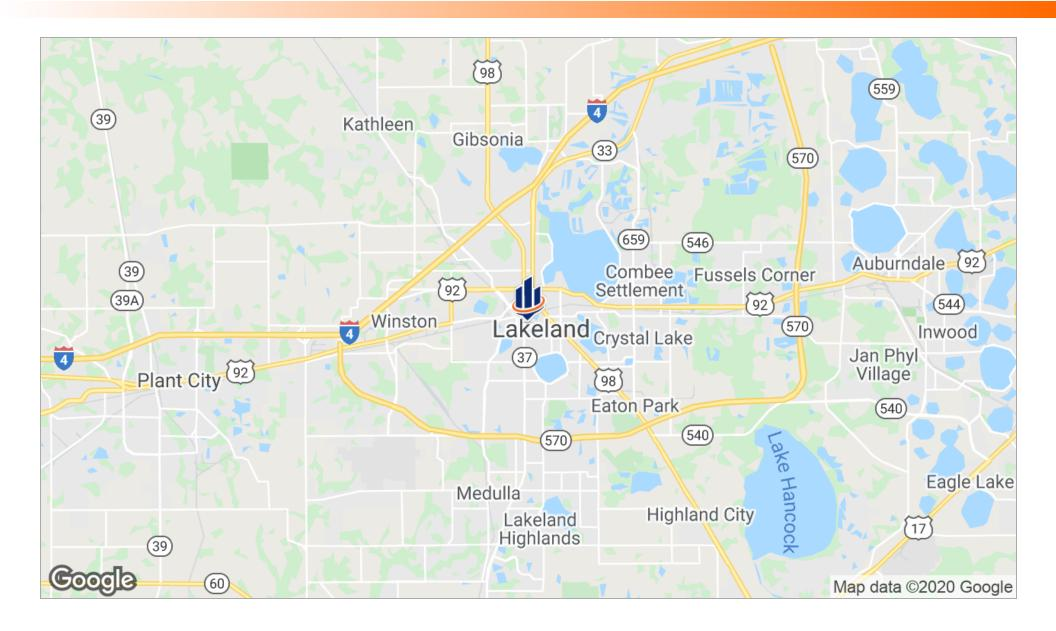
This office space is located in thriving Downtown Lakeland. It is a short walk away from Munn Park, and is directly above Lakeland's iconic Palace Pizza. Downtown has lately become a hot-spot for locals, with many new restaurants and bars launching in recent years. In addition to eating and drinking, a new 180 acre private park is under construction, and other arts/entertainment venues are doing well. Employers are now relocating Downtown to take advantage of these new amenities.

PROPERTY HIGHLIGHTS

- Tenant additionally responsible for their own electricity and sales tax
- · Class A building at the heart of Downtown L
- Elevator access
- · New and upcoming developments withing the neighborhood area

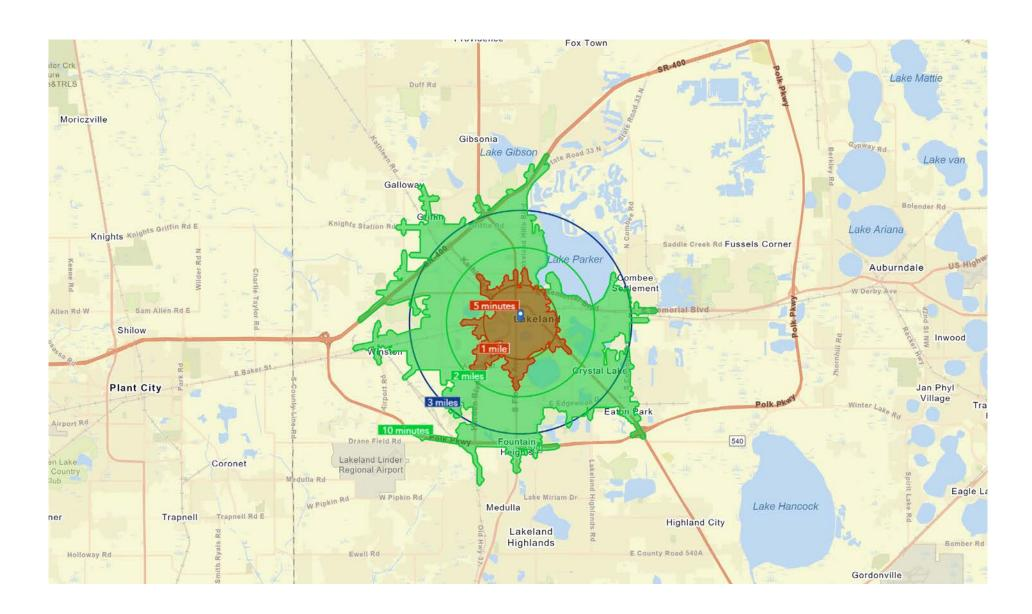
Location Map





Benchmark Demographics





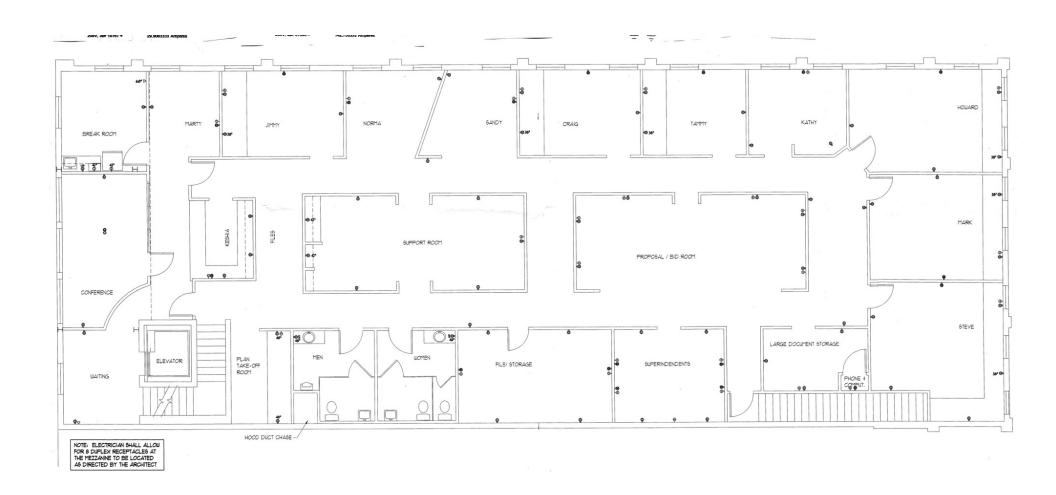
Benchmark Demographics



Benchmark Demographics	1 mile	2 miles	3 miles	5 minutes	10 minutes	Polk	FL	US
Population	9,587	36,020	76,406	12,818	81,671	683,954	21,239,528	332,417,793
Households	4,017	14,166	29,741	5,686	32,366	255,025	8,299,404	125,168,557
Families	1,706	7,792	17,170	2,642	18,746	177,233	5,366,533	82,295,074
Average Household Size	2.03	2.39	2.44	2.05	2.41	2.63	2.51	2.5
Owner Occupied Housing Units	1,003	6,054	14,425	1,712	15,818	174,808	5,375,035	79,459,278
Renter Occupied Housing Units	3,014	8,112	15,316	3,974	16,548	80,217	2,924,369	45,709,279
Median Age	35.8	37.2	38.1	37.8	38.5	41.60	42.50	38.5
Trends: 2018 - 2023 Annual Rate								
Population	0.95%	0.80%	0.98%	0.88%	1.02%	1.46%	1.37%	0.779
Households	0.94%	0.73%	0.94%	0.82%	0.98%	1.37%	1.31%	0.759
Families	0.78%	0.59%	0.81%	0.64%	0.85%	1.31%	1.26%	0.689
Owner HHs	1.66%	1.16%	1.41%	1.33%	1.43%	1.72%	1.60%	0.929
Median Household Income	2.71%	2.32%	2.38%	2.62%	2.39%	1.95%	2.37%	2.709
Households by Income								
<\$15,000	24.30%	21.50%	18.70%	23.40%	18.10%	12.10%	11.10%	10.709
\$15,000 - \$24,999	17.00%	15.70%	14.80%	16.10%	14.30%	10.60%	10.10%	9.009
\$25,000 - \$34,999	12.90%	11.80%	12.10%	11.90%	12.00%	10.70%	10.10%	8.909
\$35,000 - \$49,999	12.50%	15.40%	16.20%	13.30%	16.30%	16.50%	14.40%	12.409
\$50,000 - \$74,999	15.70%	16.50%	16.90%	16.60%	17.20%	19.00%	18.50%	17.509
\$75,000 - \$99,999	8.20%	8.90%	8.90%	8.10%	9.20%	12.70%	12.30%	12.609
\$100,000 - \$149,999	5.50%	6.10%	7.10%	6.00%	7.30%	11.20%	12.80%	15.109
\$150,000 - \$199,999	2.10%	2.00%	2.40%	2.30%	2,40%	3.50%	5.00%	6.509
\$200,000+	1.90%	2.00%	3.10%	2.20%	3.20%	3.60%	5.70%	7.309
Median Household Income	\$31,088	\$35,633	\$38,153	\$33,450	\$39,019	\$50,006	\$54,238	\$60,54
Average Household Income	\$48,142	\$50,865	\$56,460	\$50,563	\$57,330	\$67,890	\$78,335	\$87,39
Per Capita Income	\$19,557	\$20,013	\$22,275	\$21,170	\$22,751	\$25,412	\$30,703	\$33,02
Population by Age								
0 - 4	5,80%	6.50%	6.40%	6.20%	6,40%	5.90%	5.20%	6.00%
5-9	5.00%	6.10%	6.00%	5.60%	6.00%	6.00%	5.40%	6.109
10 - 14	4.70%				5.80%	6.00%	3,40 /0	
10 17		5 90%	5.80%				5.60%	6 309
15 _ 10		5.90%	5.80%	5.40%			5.60% 5.60%	6.30%
15 - 19 20 - 24	8.60%	7.20%	6.90%	6.80%	6.60%	5.90%	5.60%	6.30%
20 - 24	8.60% 10.50%	7.20% 8.00%	6.90% 7.80%	6.80% 8.20%	6.60% 7.40%	5.90% 5.70%	5.60% 6.10%	6.309 6.709
20 - 24 25 - 34	8.60% 10.50% 14.50%	7.20% 8.00% 13.90%	6.90% 7.80% 13.60%	6.80% 8.20% 14.60%	6.60% 7.40% 13.70%	5.90% 5.70% 12.90%	5.60% 6.10% 13.30%	6.309 6.709 14.009
20 - 24 25 - 34 35 - 44	8.60% 10.50% 14.50% 10.60%	7.20% 8.00% 13.90% 10.70%	6.90% 7.80% 13.60% 10.70%	6.80% 8.20% 14.60% 10.80%	6.60% 7.40% 13.70% 10.80%	5.90% 5.70% 12.90% 11.40%	5.60% 6.10% 13.30% 11.70%	6.309 6.709 14.009 12.609
20 - 24 25 - 34 35 - 44 45 - 54	8.60% 10.50% 14.50% 10.60% 11.50%	7.20% 8.00% 13.90% 10.70% 10.70%	6.90% 7.80% 13.60% 10.70% 10.50%	6.80% 8.20% 14.60% 10.80% 11.80%	6.60% 7.40% 13.70% 10.80% 10.70%	5.90% 5.70% 12.90% 11.40% 11.70%	5.60% 6.10% 13.30% 11.70% 12.50%	6.309 6.709 14.009 12.609 12.509
20 - 24 25 - 34 35 - 44 45 - 54 55 - 64	8.60% 10.50% 14.50% 10.60% 11.50% 11.70%	7.20% 8.00% 13.90% 10.70% 10.70% 12.10%	6.90% 7.80% 13.60% 10.70% 10.50% 12.00%	6.80% 8.20% 14.60% 10.80% 11.80% 12.10%	6.60% 7.40% 13.70% 10.80% 10.70% 12.10%	5.90% 5.70% 12.90% 11.40% 11.70% 13.10%	5.60% 6.10% 13.30% 11.70% 12.50% 13.70%	6.309 6.709 14.009 12.609 12.509
20 - 24 25 - 34 35 - 44 45 - 54 55 - 64 65 - 74	8.60% 10.50% 14.50% 10.60% 11.50% 11.70% 8.50%	7.20% 8.00% 13.90% 10.70% 10.70% 12.10% 10.10%	6.90% 7.80% 13.60% 10.70% 10.50% 12.00% 10.80%	6.80% 8.20% 14.60% 10.80% 11.80% 12.10% 9.40%	6.60% 7.40% 13.70% 10.80% 10.70% 12.10% 10.80%	5.90% 5.70% 12.90% 11.40% 11.70% 13.10% 12.20%	5.60% 6.10% 13.30% 11.70% 12.50% 13.70% 11.70%	6.309 6.709 14.009 12.609 12.509 13.109 9.709
20 - 24 25 - 34 35 - 44 45 - 54 55 - 64 65 - 74 75 - 84	8.60% 10.50% 14.50% 10.60% 11.50% 11.70% 8.50% 5.00%	7.20% 8.00% 13.90% 10.70% 10.70% 12.10% 10.10% 5.80%	6.90% 7.80% 13.60% 10.70% 10.50% 12.00% 10.80% 6.40%	6.80% 8.20% 14.60% 10.80% 11.80% 12.10% 9.40% 5.50%	6.60% 7.40% 13.70% 10.80% 10.70% 12.10% 10.80% 6.50%	5.90% 5.70% 12.90% 11.40% 11.70% 13.10% 12.20% 6.80%	5.60% 6.10% 13.30% 11.70% 12.50% 13.70% 11.70% 6.50%	6.30 ¹ 6.70 ¹ 14.00 ¹ 12.60 ¹ 12.50 ¹ 13.10 ¹ 9.70 ¹ 4.70 ¹
20 - 24 25 - 34 35 - 44 45 - 54 55 - 64 65 - 74 75 - 84 85+	8.60% 10.50% 14.50% 10.60% 11.50% 11.70% 8.50%	7.20% 8.00% 13.90% 10.70% 10.70% 12.10% 10.10%	6.90% 7.80% 13.60% 10.70% 10.50% 12.00% 10.80%	6.80% 8.20% 14.60% 10.80% 11.80% 12.10% 9.40%	6.60% 7.40% 13.70% 10.80% 10.70% 12.10% 10.80%	5.90% 5.70% 12.90% 11.40% 11.70% 13.10% 12.20%	5.60% 6.10% 13.30% 11.70% 12.50% 13.70% 11.70%	6.309 6.709 14.009 12.609 12.509 13.109 9.709 4.709
20 - 24 25 - 34 35 - 44 45 - 54 55 - 64 65 - 74 75 - 84	8.60% 10.50% 14.50% 10.60% 11.50% 11.70% 8.50% 5.00%	7.20% 8.00% 13.90% 10.70% 10.70% 12.10% 10.10% 5.80%	6.90% 7.80% 13.60% 10.70% 10.50% 12.00% 10.80% 6.40%	6.80% 8.20% 14.60% 10.80% 11.80% 12.10% 9.40% 5.50%	6.60% 7.40% 13.70% 10.80% 10.70% 12.10% 10.80% 6.50%	5.90% 5.70% 12.90% 11.40% 11.70% 13.10% 12.20% 6.80%	5.60% 6.10% 13.30% 11.70% 12.50% 13.70% 11.70% 6.50%	6.309 6.709 14.009 12.609 13.109 9.709 4.709 2.009
20 - 24 25 - 34 35 - 44 45 - 54 55 - 64 65 - 74 75 - 84 85+	8.60% 10.50% 14.50% 10.60% 11.50% 11.70% 8.50% 5.00% 3.40%	7.20% 8.00% 13.90% 10.70% 10.70% 12.10% 10.10% 5.80% 3.00%	6.90% 7.80% 13.60% 10.70% 10.50% 12.00% 6.40% 3.10%	6.80% 8.20% 14.60% 10.80% 11.80% 12.10% 9.40% 5.50% 3.60%	6.60% 7.40% 13.70% 10.80% 10.70% 12.10% 10.80% 6.50% 3.20%	5.90% 5.70% 12.90% 11.40% 11.70% 13.10% 12.20% 6.80% 2.50%	5.60% 6.10% 13.30% 11.70% 12.50% 13.70% 11.70% 6.50% 2.80%	6.30° 6.70° 14.00° 12.60° 12.50° 13.10° 9.70° 4.70° 2.00°
20 - 24 25 - 34 35 - 44 45 - 54 55 - 64 65 - 74 75 - 84 85+ **Race and Ethnicity** White Alone Black Alone	8.60% 10.50% 14.50% 10.60% 11.50% 8.50% 5.00% 3.40%	7.20% 8.00% 13.90% 10.70% 10.70% 12.10% 10.10% 5.80% 3.00%	6.90% 7.80% 13.60% 10.70% 10.50% 12.00% 6.40% 3.10%	6.80% 8.20% 14.60% 10.80% 11.80% 12.10% 9.40% 5.50% 3.60%	6.60% 7.40% 13.70% 10.80% 10.70% 12.10% 10.80% 6.50% 3.20%	5.90% 5.70% 12.90% 11.40% 11.70% 13.10% 12.20% 6.80% 2.50% 71.50% 15.60%	5.60% 6.10% 13.30% 11.70% 12.50% 13.70% 11.70% 6.50% 2.80%	6.30° 6.70° 14.00° 12.60° 12.50° 13.10° 9.70° 4.70° 2.00° 69.60°
20 - 24 25 - 34 35 - 44 45 - 54 55 - 64 65 - 74 75 - 84 85+ **Race and Ethnicity** White Alone Black Alone American Indian Alone	8.60% 10.50% 14.50% 10.60% 11.50% 11.70% 8.50% 5.00% 3.40%	7.20% 8.00% 13.90% 10.70% 10.70% 12.10% 5.80% 3.00%	6.90% 7.80% 13.60% 10.70% 10.50% 12.00% 6.40% 3.10% 61.20% 26.80% 0.50%	6.80% 8.20% 14.60% 10.80% 11.80% 12.10% 9.40% 5.50% 3.60%	6.60% 7.40% 13.70% 10.80% 10.70% 12.10% 10.80% 6.50% 3.20%	5.90% 5.70% 12.90% 11.40% 11.70% 13.10% 12.20% 6.80% 2.50% 71.50% 15.60% 0.50%	5.60% 6.10% 13.30% 11.70% 12.50% 13.70% 11.70% 6.50% 2.80%	6.30° 6.70° 14.00° 12.60° 13.10° 9.70° 4.70° 2.00° 69.60° 12.90° 1.00°
20 - 24 25 - 34 35 - 44 45 - 54 55 - 64 65 - 74 75 - 84 85+ Race and Ethnicity White Alone Black Alone American Indian Alone Asian Alone	8.60% 10.50% 14.50% 10.60% 11.50% 11.70% 8.50% 5.00% 3.40% 59.30% 30.30% 0.40% 0.90%	7.20% 8.00% 13.90% 10.70% 10.70% 12.10% 5.80% 3.00% 555.50% 33.10% 0.50% 1.00%	6.90% 7.80% 13.60% 10.70% 10.50% 12.00% 6.40% 3.10% 61.20% 26.80% 0.50% 1.30%	6.80% 8.20% 14.60% 10.80% 11.80% 12.10% 9.40% 5.50% 3.60% 56.80% 32.80% 0.50%	6.60% 7.40% 13.70% 10.80% 10.70% 12.10% 10.80% 6.50% 3.20% 61.90% 26.10% 0.50% 1.30%	5.90% 5.70% 12.90% 11.40% 11.70% 13.10% 12.20% 6.80% 2.50% 71.50% 15.60% 0.50% 1.80%	5.60% 6.10% 13.30% 11.70% 12.50% 13.70% 11.70% 6.50% 2.80% 72.70% 16.50% 0.40% 2.90%	6.30° 6.70° 14.00° 12.60° 13.10° 9.70° 4.70° 2.00° 69.60° 12.90° 1.00° 5.80°
20 - 24 25 - 34 35 - 44 45 - 54 55 - 64 65 - 74 75 - 84 85+ **Race and Ethnicity** White Alone Black Alone American Indian Alone Asian Alone Pacific Islander Alone Pacific Islander Alone	8.60% 10.50% 14.50% 10.60% 11.50% 11.70% 8.50% 5.00% 3.40% 59.30% 30.30% 0.40% 0.90% 0.00%	7.20% 8.00% 13.90% 10.70% 10.70% 10.10% 5.80% 3.00%	6.90% 7.80% 13.60% 10.70% 10.50% 12.00% 6.40% 3.10% 61.20% 26.80% 0.50% 1.30% 0.10%	6.80% 8.20% 14.60% 10.80% 11.80% 12.10% 9.40% 5.50% 3.60% 56.80% 32.80% 0.50% 0.80%	6.60% 7.40% 13.70% 10.80% 10.70% 12.10% 10.80% 6.50% 3.20% 61.90% 26.10% 0.50% 1.30% 0.10%	5.90% 5.70% 12.90% 11.40% 11.70% 13.10% 12.20% 6.80% 2.50% 71.50% 15.60% 0.50% 1.80% 0.10%	5.60% 6.10% 13.30% 11.70% 12.50% 13.70% 11.70% 6.50% 2.80% 72.70% 16.50% 0.40% 2.90% 0.10%	6.30°, 6.70°, 14.00°, 12.60°, 12.50°, 13.10°, 9.70°, 4.70°, 2.00°, 69.60°, 12.90°, 1.00°, 5.80°, 0.20°,
20 - 24 25 - 34 35 - 44 45 - 54 55 - 64 65 - 74 75 - 84 85+ **Race and Ethnicity** White Alone Black Alone	8.60% 10.50% 14.50% 10.60% 11.50% 11.70% 8.50% 5.00% 3.40% 59.30% 30.30% 0.40% 0.90%	7.20% 8.00% 13.90% 10.70% 10.70% 12.10% 5.80% 3.00% 555.50% 33.10% 0.50% 1.00%	6.90% 7.80% 13.60% 10.70% 10.50% 12.00% 6.40% 3.10% 61.20% 26.80% 0.50% 1.30%	6.80% 8.20% 14.60% 10.80% 11.80% 12.10% 9.40% 5.50% 3.60% 56.80% 32.80% 0.50%	6.60% 7.40% 13.70% 10.80% 10.70% 12.10% 10.80% 6.50% 3.20% 61.90% 26.10% 0.50% 1.30%	5.90% 5.70% 12.90% 11.40% 11.70% 13.10% 12.20% 6.80% 2.50% 71.50% 15.60% 0.50% 1.80%	5.60% 6.10% 13.30% 11.70% 12.50% 13.70% 11.70% 6.50% 2.80% 72.70% 16.50% 0.40% 2.90%	6.309 6.709 14.009 12.609 12.509

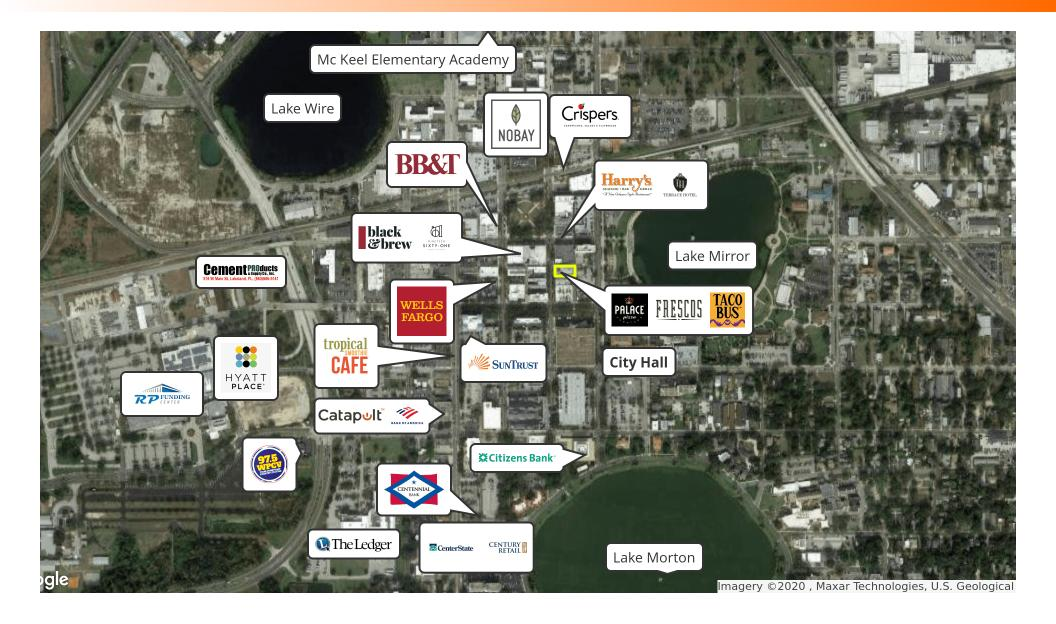
Floor Plan





Retailer Map





Additional Photos












Additional Photos









114 N. Tennessee Avenue, Suite 300 Lakeland, FL 33801 863.226.5086 www.svnsaunders.com