



STEINBAUER ASSOCIATES, INC.

Commerce Point | 2443 Commerce Point Dr

67,088 SF of Industrial Space Available in Lakeland, FL



SUBLEASE HIGHLIGHTS

- Truck High Loading Dock with 4 Truck positions
- Fire Sprinklers3 Phase Electric

- 3 Drive in Loading Doors
- Fenced Yard

FEATURES

Clear Height	18' - 30'
Drive-In Bays	3
Exterior Dock Doors	4
Levelers	4

ALL AVAILABLE SPACE(1)

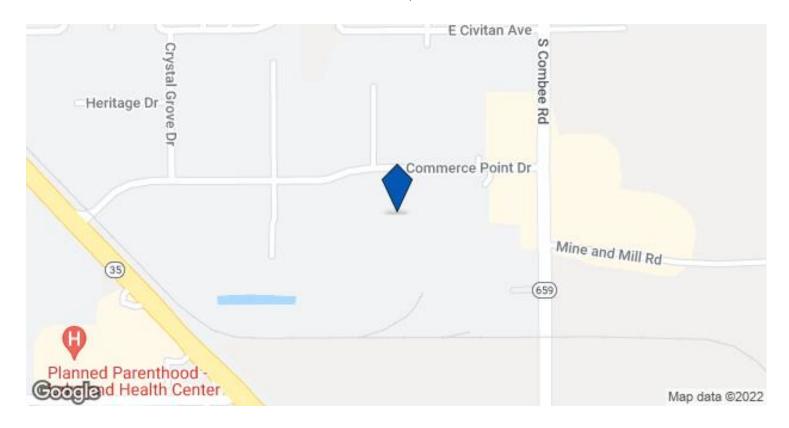
SPACE	SIZE	TERM	RATE	SPACE USE	CONDITION	AVAILABLE	
1st Floor	67,088 SF	Negotiable	Upon Request	Industrial	-	Now	

PROPERTY FACTS

Building Size	67,088 SF
Lot Size	7.70 AC
Year Built/Renovated	1970/2016
Construction	Metal

Zoning I-3 (Heavy Industrial)


MAP OF 2443 COMMERCE POINT DR LAKELAND, FL 33801



ADDITIONAL PHOTOS



Aerial-2443CommercePointDr-Looking S



Loading Dock-4 truck positions



Photo Back Yard & Drive in Doors



Aerial Photo SW

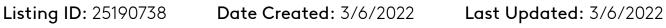


Aerial Photo NW



any and all representations, warranties, or guarantees of any kind.

Loading Dock







Primary Photo